USPS Customer & Market Insights

USPS Mail Moments 2016 Review



Phil Vinnedge- USPS Conducted by Summit Research March 2016

Overview



Summary

Methodology

Findings:

Overall Mail Attitudes

Customer Behaviors

Generational Differences

Bills Management

Bill Payment

Digital Options

In Summary



- Overall mail engagement has increased since 2012, and Millennials are as at least engaged with the mail as non-Millennials.
- Regardless of age, most consumers get their mail at the first opportunity and then sort at first opportunity (usually same day)- indicating high value of mail.
- Though they receive less mail overall, Millennials spend more time sorting their mail and are more active consumers of mail.
- Over half of households have a "payment plan" they keep updated regularly.
 Frequency of creating and maintaining this billing process increases with age.
- The role of bills in the mail is still important to all generations though Millennials are more comfortable with digital-only options.
- Nearly half of households consider pure online bill receipt and payment undesirable, though undesirability increases with age to just over third of Millennials (34%) to over half of Boomers (54%).
- Even if there was a easy-to-use integrated billing portal, most would still want some bills or statements sent via mail.

Methodology



An online survey was conducted to understand mail behavior and mail habits overall and as it relates to billing

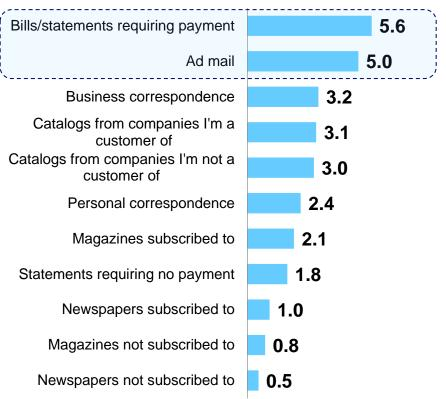
- Fielded Feb 26-Mar 9, 2016
- Base size=1545 consumers
- Participant requirements:
 - Male or female head of household
 - Involved with mail sorting, making shopping lists/grocery shopping, and/or bill management
 - Age and ethnicity matched to Census

Findings: Overall Mail Attitudes



Business correspondence and statements not requiring payment are usually not saved.





The high volume of bills and ad mail reinforces the importance of this type of mail

% Discarded

Business correspondence

67%

Statements that don't require payment

63%

Bills or statements requiring payment

46%

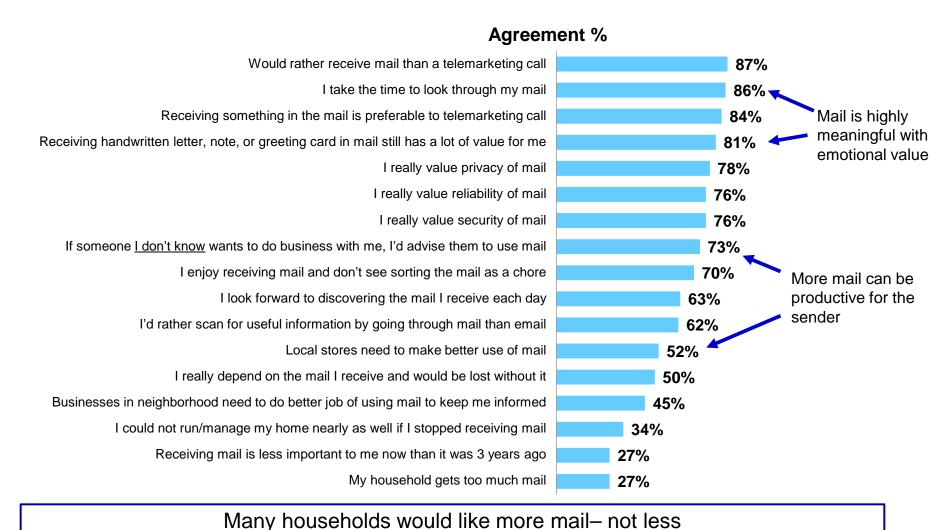
Personal correspondence

40%

Findings: Overall Mail Attitudes

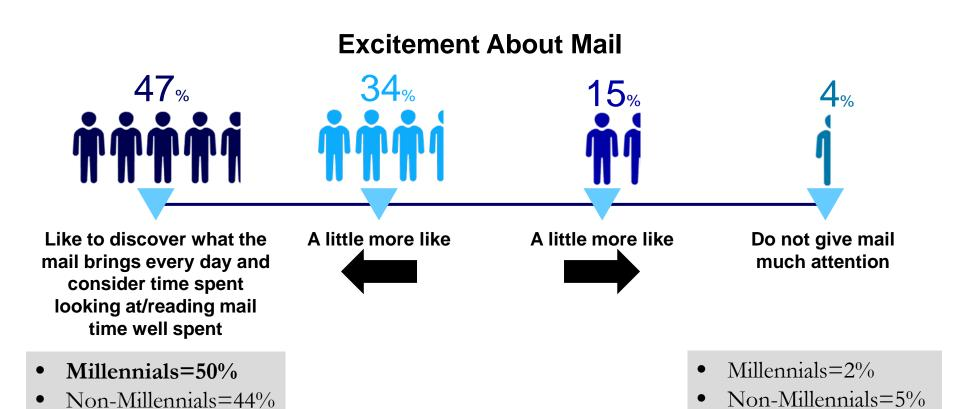


Mail is preferred over telemarketing and email. Mail is still important to most households.





Consumers say they like to discover what is in the mail and consider time with mail to be time well spent.



Millennials enjoy it when they receive mail-- even MORE than non-Millennials





"Sorters" and "Scanners" are the most engaged mail recipients and constitute an overwhelming majority of volume (16.8B) and revenue (\$6.63B) of total bills received.

Mail Segment	Mail Behavior	Generation Breakdown
Sorters	Sorters have a strong attachment to the mail. A sorter will categorize all incoming mail and file important pieces for later use.	Millennials 44% Gen X 35% Boomers+ 21%
Scanners	Scanners have a lower attachment to the mail . A scanner will discard pieces without reading them, but still sees value in the mail.	Millennials 39% Gen X 35% Boomers+ 27%
Weak Habits	Weak Habits have little attachment to mail . This subgroup lacks basic mail habits and does not see value in organizing mail.	Millennials Gen X 33% Boomers+ 13%
Skimmers	Skimmers are active detractors and have no attachment to mail. Skimmers will pay attention only to items of extreme importance.	Millennials 24% Gen X 48% Boomers+ 28%

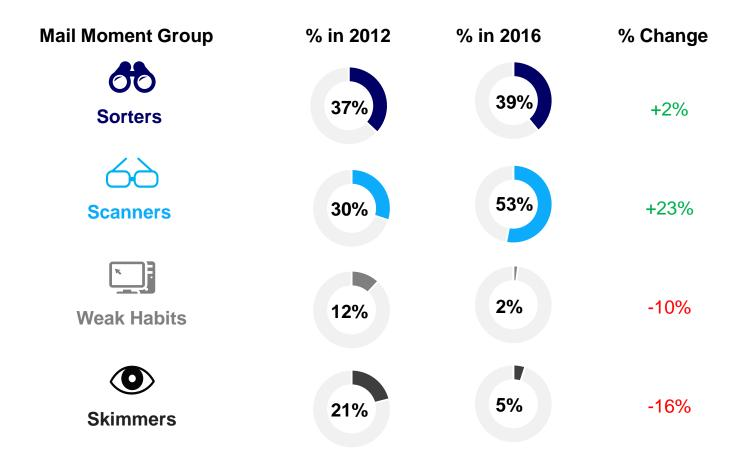
Source: Inno Media, 2012, Mail Moments Segments based off national survey of 1,078 heads of households.







"Scanners" were the largest Mail Moments group to grow by 23%, while "Skimmers" saw the largest decrease by 16%.







Overall households have slightly stronger preferences for paper-based bill management compared to 2012, with the largest increase coming from concerns about missing emailed statements.

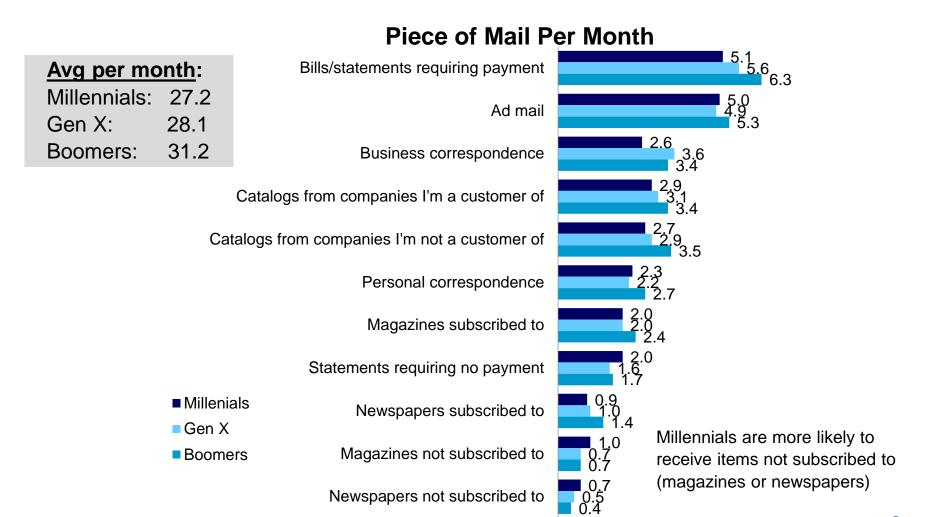
Trend in Bill Pay Preferences,

2016, Change since 2012

	00	60			
	Sorters	Scanners	Weak Habits	Skimmers	Overall
Receiving bills in the mail act as reminder that I keep until paid	82%, -4%	70%, -1%	62%, -2%	46%, -7%	65%, 0%
I prefer to have a paper document to refer to bills	73%, -1%	63%, 0%	55%, +7%	38%, +10%	61%, +4%
The regular arrival of mail is important to how I manage bills	71%, 0%	58%, +3%	45%, 0%	34%, +9%	56%, +4%
I find it easier to organize and plan to pay bills when they are all on paper	61%, +4%	54%, +2%	49%, +1%	39%, 0%	53%, +2%
I worry that if a bill is sent by email I might miss it	52%, +9%	46%, +12%	49%, +3%	36%, +3%	53%, +7%

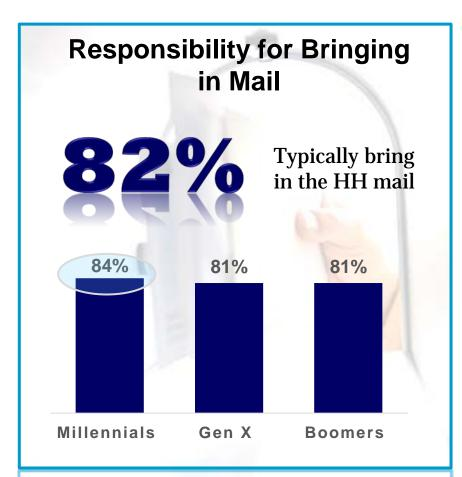


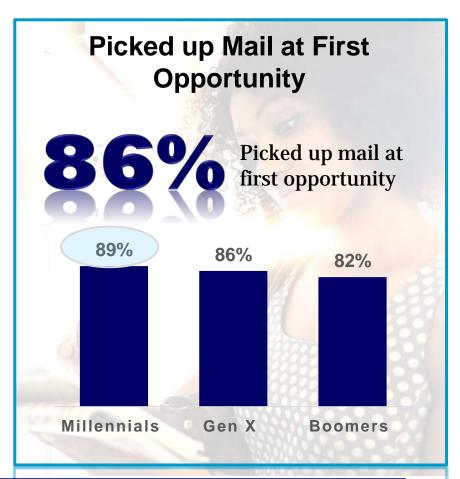
Boomers get more types of mail than younger consumers – notably more bills, catalogs, business and personal correspondence and magazines.





Millennials heads of households are more likely to get the mail and pick it up at the first opportunity.





Regardless of age, most consumers get their mail at the first opportunity- indicating high value of mail. USPS should continue to focus on Millennials' needs



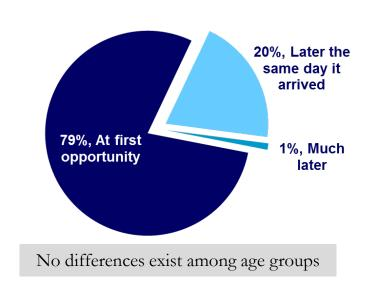
Millennials are just as likely to sort their mail as soon as they get it as older households and are the most likely generation to be the one with responsibility to sort ad mail than consumers in older households.

Personally Sorted Last Mail Delivery

92%

% Do Activity Entirely Themselves	Millennials	Non- Millennials
Sort mail, determine which ads/flyers coupons to keep	82%	76%
Review bills	73%	76%
Make shopping list	80%	72%

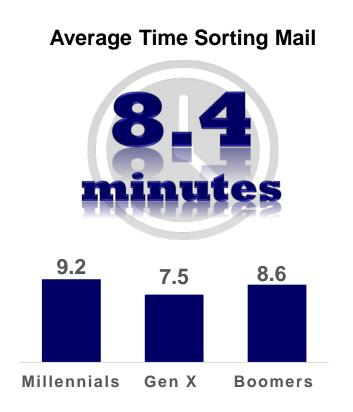
When Sorted Last Mail Delivery



Advertising mail, coupon, promotional flyers are likely to be viewed by Millennials and is still an important way to reach this target



Millennials are more likely to scan mail (rather than just discard without reading), organize it, and show it to others than older consumers.



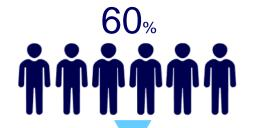


Millennials spend MORE time sorting mail than others and appear more engaged with mail than the average consumers



Over half of households have a payment plan they keep updated regularly.

Payment Planning



23%





Make a "payment plan" and update it as bills come in & payments are made so always have a good sense of how cash situation will unfold





Do not make payments based on a worked out plan that shows which bills have to be paid when

- Millennials=58%
- Non-Millennials=62%

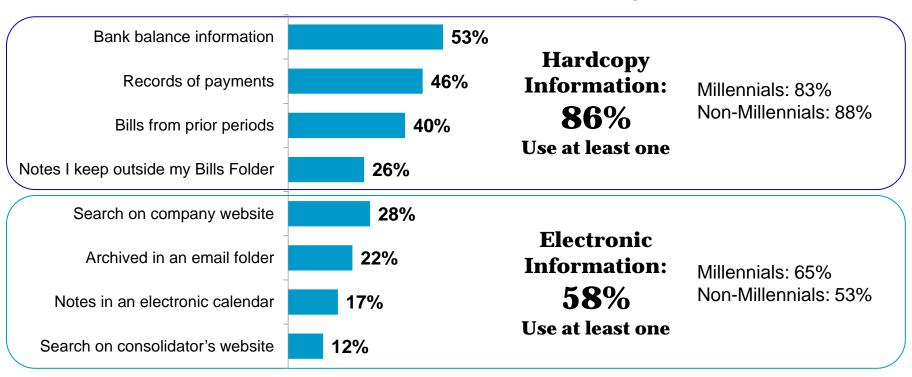
- Millennials=3%
- Non-Millennials=6%

Bills through mail are an important part of maintaining a payment plan



Even Millennials frequently use at least some hardcopy information to help manage bills.

Sources of Information Used to Manage Bills



While much bill paying is done online, hardcopy information still plays an integral role in the bill management process



Bills to be paid, record of payment, and prior bills are common hardcopy materials households use in managing bills.

Frequency Information is On-Hand to Manage Bills

Frequently

Occasionally

Rarely

Bills/Statements:

- From mail, waiting to be paid (60%)
- That show a record of payments (47%)
- From prior periods for comparison (36%)

Other proof of payments (29%)

- Diary/calendar notes (23%)
- Copies of online bills (21%)
- Other notes (20%)

- Cancelled checks (14%)
- Copies of other online info (10%)
- Other documents (8%)

Boomers are most likely to use hardcopy information to manage bills

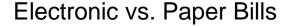
Statements, prior period information, and records of payments sent in the mail are valuable in helping households maintain their finances



Hardcopy bills or statements are important for many households. Bills sent only via email create concerns about payment and control.

Bill Attributes- Agreement %

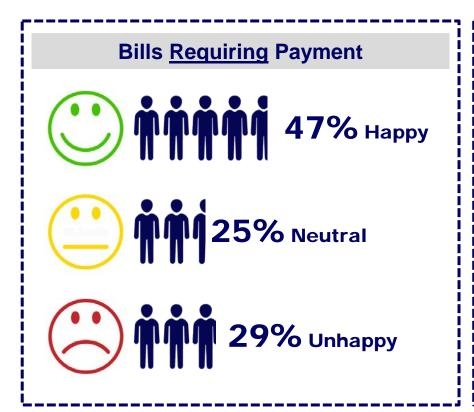
85% I believe in keeping good relationships with companies by paying bills on time 79% I am proud of how good a job I do managing my bills and statements 77% I put my bills in a special place to remind myself of when payments need to be made I like to see my bills situation several weeks out and I don't like bills arriving at the last minute 76% My bill paying is very well organized; I have a "payment plan" that shows me what I have to pay when 73% A bill or statement received in the mail acts as my reminder and I keep it around until it is paid 72% It's important to me to have all my bills in one file so I can see the whole picture 69% Kev benefits If I have a question about a bill or payment, I prefer to have a paper document to refer to 65% of paper bills 64% Once I receive a bill I soon after update my "payment plan" so I can see when I plan to pay it The regular arrival of the mail is important to how I manage my bills 63% I worry that if a bill is sent by email I might miss it 59% Concerns 58% I find it easier to organize bills and plan when to pay them if they are all on paper exist over e-56% For some recurring bills, I like to compare to prior bills and this is easier to do if the bill is on paper billing only I'd worry that I'd not have as much control over my bills if they were sent by email instead of by regular mail 53% 53% I worry about the security of personal information that electronic bill paying requires customers to provide 52% I want my bills sent by mail because I'm not ready to switch to online information to organize/manage bills 43% I sometimes will show a bill to others and this is easier if the bill comes by mail 43% If I had to work with only electronic bills, I could not manage my bills nearly as well 42% Information relating to bills and payments is not the kind I like to work with on a computer screen Paying bills by check gives me real proof of payment; online payments do not 41% 38% I worry about electronic payments; I prefer having a cancelled check to show I've paid





More than one-quarter of consumers would be unhappy if their bills that required payment were not longer sent via mail

Attitudes towards Fully Electronic Bill Management





Electronic vs. Paper Bills

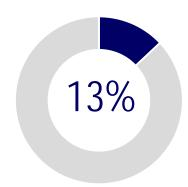


A little less than half of consumers are opposed to companies charging to send a paper bill and very few consumers are willing to pay a monthly fee to keep receiving bills by mail



45% oppose companies charging a small fee to send a paper bill by mail, while 34% support a small fee

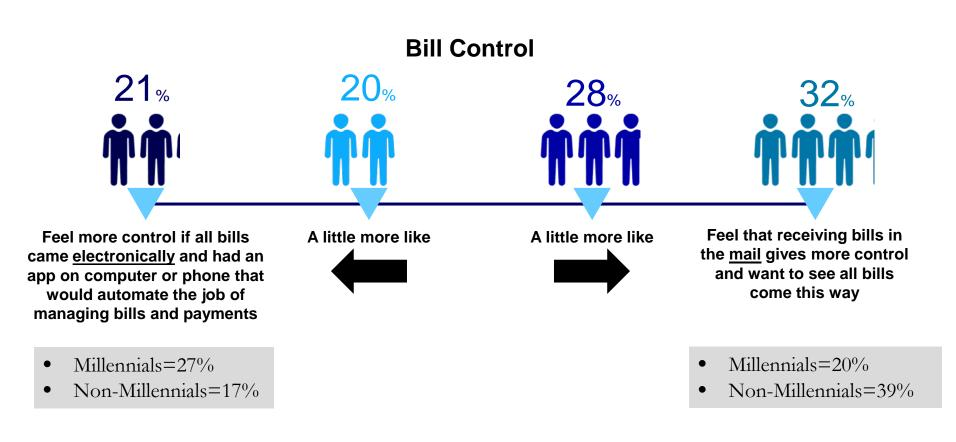
- 62% of Boomers are opposed to fees for mailing bills, while only 20% favor
- 49% of Millennials favor fees for mailing bills, and only 28% oppose



Only 13% are willing to pay a small monthly fee to keep receiving bills by mail



Millennials are more likely to prefer electronic billing only, but some Millennials still like some bills in the mail. Many consumers fall in the middle with a balance of online bills and bills in the mail.



Households are seeking a balance of both bills through mail and online

Findings: Bill Payment



Household pay on average about 8 bills per month, with the number increasing with a consumer's age.

Number of Bills Pay Per Month



• Millennials: 7.1

• Gen X: 8.0

• Boomers: 8.7

Proportion of Bills that Arrive by Mail

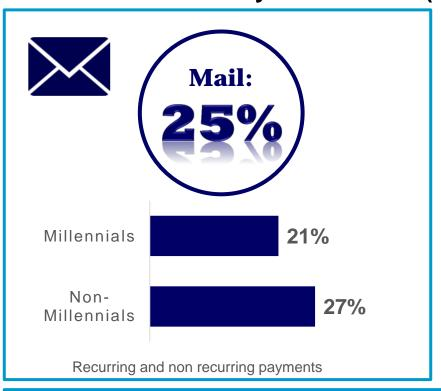
Type of Bills	
Recurring payments that don't vary, paid by mail	63%
Non-recurring payments paid by mail	63%
Recurring payments that vary, paid by mail	69%
Recurring payments that don't vary, paid online	46%
Recurring payments that vary, paid online	47%
Non-recurring payments paid online	49%

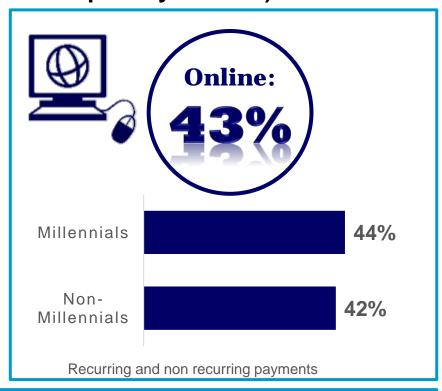
Findings: Bill Payment



Bills are more often paid online, though Millennials are the least likely to pay bills by mail.

Bill Payment Method (% of bills paid by method)





Automatic Deduction:



Millennials: 28% Non-Millennials: 24% 7% pay "some other way"

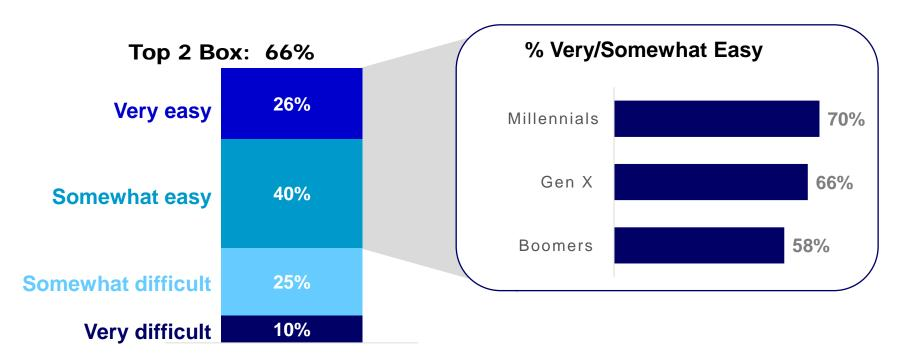


Findings: Digital Options



Although paper is still usually included in bill management, many households could conduct all bill paying electronically if forced to do so.

Ease of Managing Bills ONLY Online



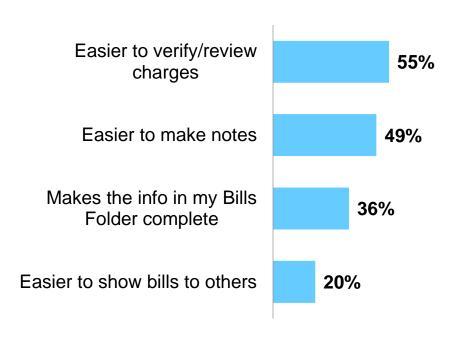
Consumers still place high value on paper documents— as many say electronic only bill management would be relatively easy--- but most still use some paper documents

Findings: Digital Options

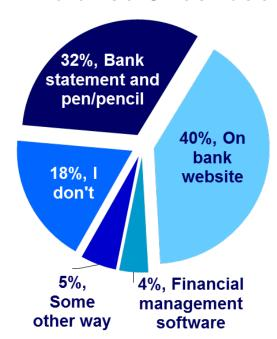


Many print bills to more easily verify charges and make notes. More consumers balance their checkbook via bank website, but one-third still use pen/pencil.

Why Print Electronic Bills?



How Balance Checkbook?



Boomers are much likely to use pen/pencil method (41%) Millennials (45%) and Gen X (39%) are most likely to use the bank website and balance electronically

Findings: Digital Options



Many consider switching to online billing undesirable. Boomers would be especially unhappy.

If Company Sending Paper Bills in Mail Switched to Online Billing Only If All Businesses <u>Switched</u> to Online Billing Only

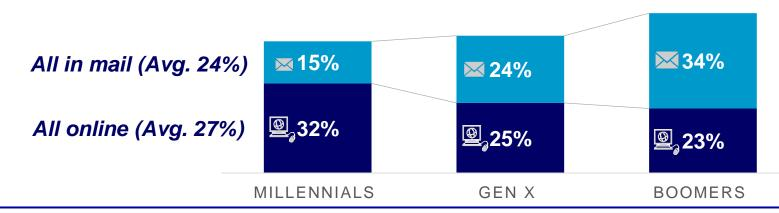


Undesirable innovation

Millennials 28%, Gen X 39%, Boomers 54%

Millennials 34%, Gen X 45%, Boomers 59%

If single online portal existed to consolidate bills, how would you want to receive bills...



Even in an ONLY online billing world, many still want bills sent via mail

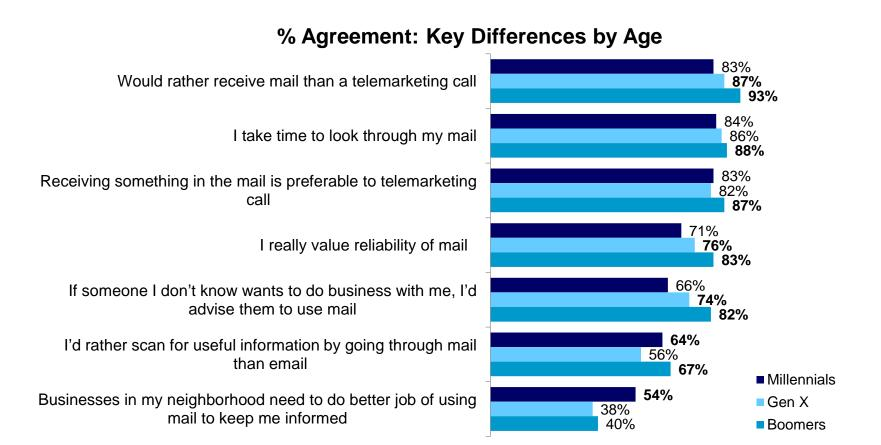


Appendix

Boomers feel strongest about receiving mail over telemarketing or email advertising



Millennials think local businesses should use mail more



Neighborhood businesses may be losing opportunities to sell to Millennials if those businesses do not use mail

Boomers feel strongly about bill management



Boomers are the most engaged in the bill paying process

Bill Attributes- Agreement % - Key Differences by Age

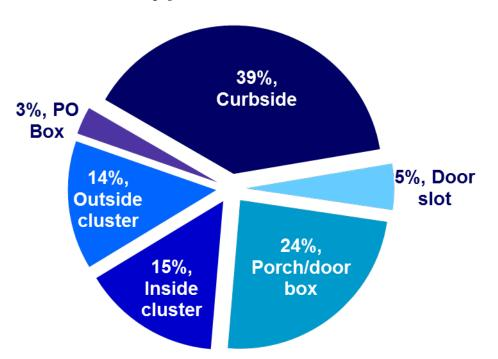


The majority of consumers have a curbside mailbox.



Boomers are less likely than Millennials to have a porch/door box or inside cluster mailbox. Millennials are most likely to have inside cluster box than older consumers.

Type of Mailbox



Key Differences

	Millennials	Boomers
Curbside	36%	42%
Porch/door box	26%	21%
Inside cluster	17%	12%
Outside cluster	12%	17%

Internet Usage Overall



Boomers are actually the most frequent internet users (including email, news, social networking, weather)

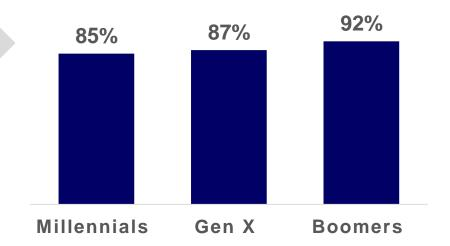
Online Activity Frequency

88%

Engage in online activities at least 6x a week

82% are active online at least once a day

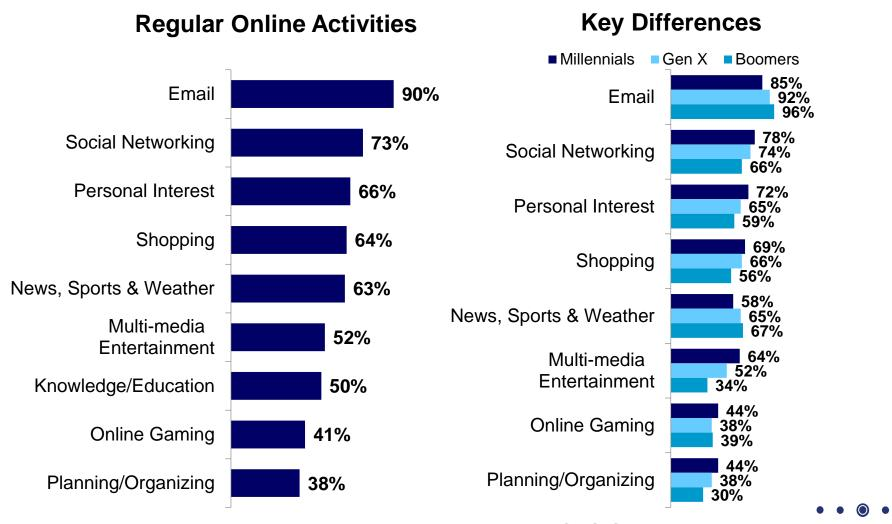
Active Online 6+ Times per Week



Internet Specific Habits



Email and social networking are most common habits. Millennials are more active in a larger variety of online activities than older generations



USPS receives a high satisfaction



Although most households are happy with USPS— about 25% experienced some type of problem with USPS products or services in past month.




Over 3/4^{ths} consider past month USPS experience positive

77% rate USPS "excellent" or "very good"



Boomers rate USPS the highest

- 79% excellent/very good among Boomers
- Millennials only slightly lower at 75%



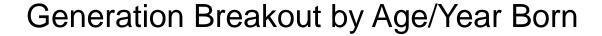
One-quarter experienced a problem with USPS in past month

Millennials (31%) were more likely to experience a problem than Boomers (21%) or Gen X (23%)

Number of Problems:

None= 74%
Once=13%
2-3 times=8%
More than 3 times=3%

Reasons for more problems among Millennials would be worth exploring further— although these issues do not appear to be major given high Millennial satisfaction





Age	Birth Year	Generation
18-39 years	1976-1998	Millennials
40-59 years	1956-1976	Gen X
60-75 years	1940-1956	Boomers

For the purposes of this survey, the above age ranges used were the closest to standard. Age ranges in the survey did not correspond exactly with standard generational breakouts